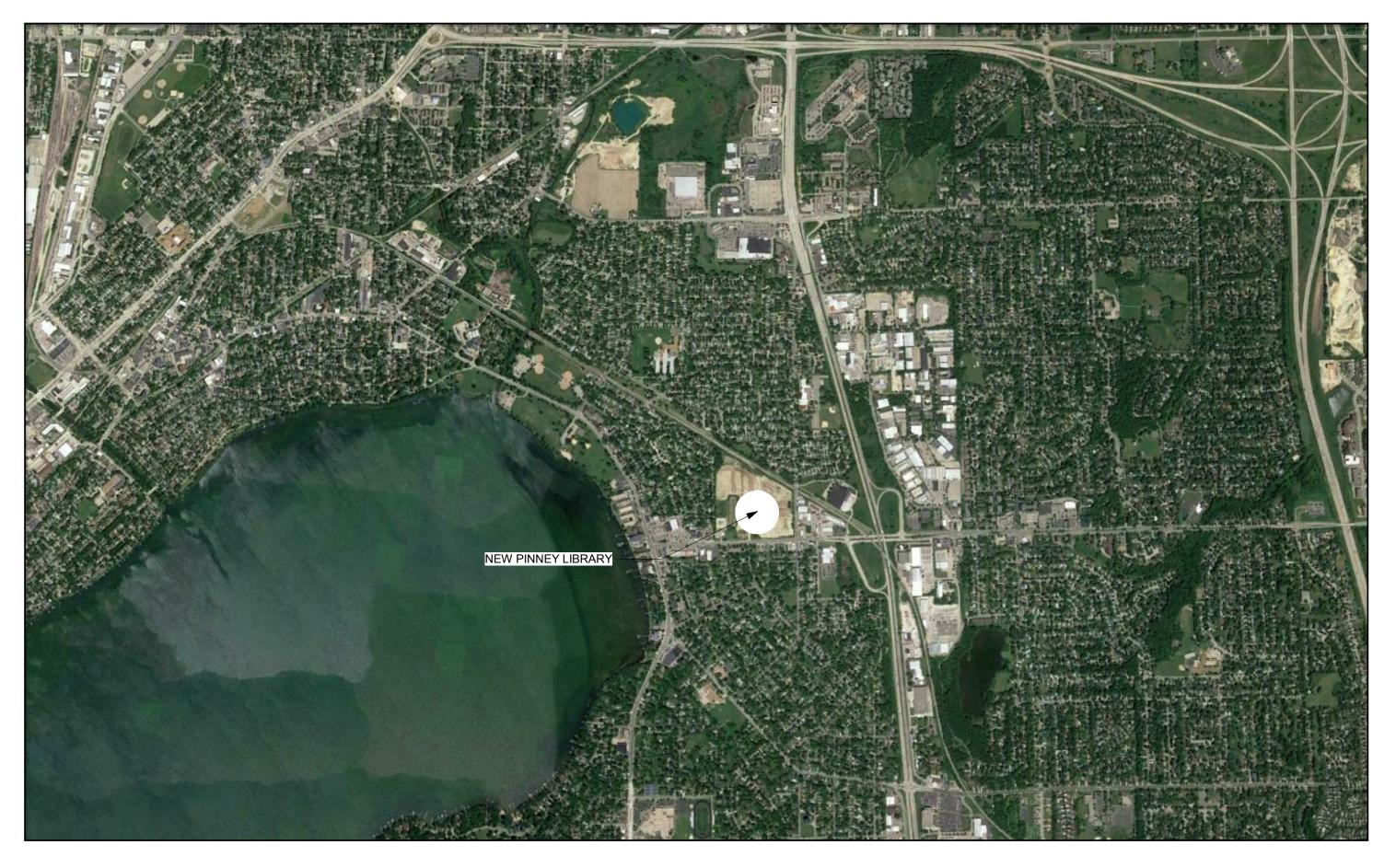
# PINNEY LIBRARY

516 COTTAGE GROVE ROAD, MADISON, WISCONSIN

#### SHEET INDEX

SHEET NUMBER	SHEET NAME		
- GENERAL		M200	LEVEL 0 FLOOR PLAN - PIPING
AG001	SHEET INDEX AND STAMPS	M201	LEVEL 1 FLOOR PLAN - PIPING
AG002	GENERAL DRAWING INFORMATION	M300	ENLARGED PLANS AND SECTIONS - MECHANICAL
AG003	WALL TYPES	M301	ENLARGED PLANS AND SECTIONS - MECHANICA
AG004	CODE REVIEW & LIFE SAFETY PLAN	M400	MECHANICAL DETAILS
		M401	MECHANICAL DETAILS
00 CIVIL (FO	R REFERENCE ONLY)	M402	MECHANICAL DETAILS
C-1.1	SITE PLAN	M500	MECHANICAL DIAGRAMS
C-1.2	ENLARGED SITE PLAN - WEST	M501	MECHANICAL DIAGRAMS
C-1.3	ENLARGED SITE PLAN - EAST	M550	CONTROL DIAGRAMS - MECHANICAL
C-1.4	SITE LIGHTING PLAN	M551	CONTROL DIAGRAMS - MECHANICAL
C-2.0	GRADING AND EROSION CONTROL PLAN	M552	CONTROL DIAGRAMS - MECHANICAL
C-2.1	UTILITY AND FIRE LAN PLAN	M600	MECHANICAL SCHEDULES
C-2.2	SITE PLAN		
		04 ELECTI	
01 STRUCTU		E000	ELECTRICAL COVER SHEET
S000	GENERAL NOTES	E100	LEVEL 0 FLOOR PLAN - ELECTRICAL - LIGHTING
S100	FOUNDATION LAYOUT	E101	LEVEL 1 FLOOR PLAN - LIGHTING
		E200	LEVEL 0 FLOOR PLAN - ELECTRICAL - POWER
02 ARCHITEC		E201	LEVEL 1 FLOOR PLAN - POWER
A100	FLOOR PLAN LOWER LEVEL	E300	LEVEL 0 FLOOR PLAN - ELECTRICAL - SYSTEMS
A101	FLOOR PLAN LEVEL 1	E301	LEVEL 1 FLOOR PLAN - FIRE ALARM
A101.1	RAISED ACCESS FLOOR PLAN LEVEL 1	E400	ELECTRICAL DETAILS
A121	REFLECTED CEILING PLAN BASEMENT & LEVEL 1	E500	ELECTRICAL ONE-LINE DIAGRAMS
A131	FINISH FLOOR PLAN LEVEL 1	E600	ELECTRICAL SCHEDULES
A141	ENLARGED FLOOR PLANS	E700	ELECTRICAL PANEL SCHEDULES
A142	ENLARGED FLOOR PLANS		
A151	ENLARGED REFLECTED CEILING PLANS	05 PLUMB	
A161	FURNITURE PLAN LEVEL 1 - FOR REFERENCE ONLY	P000	PLUMBING COVER SHEET
A200	EXTERIOR ELEVATIONS	P100	LEVEL 0 FLOOR PLAN - PLUMBING
A300	BUILDING SECTIONS	P101	LEVEL 1 UNDER RAISED FLOOR PLAN - PLUMBIN
A310	DETAILS	P102	LEVEL 1 FLOOR PLAN - PLUMBING
A311	DETAILS	P200	ENLARGED PLANS AND SECTIONS - PLUMBING
A312	DETAILS	P300	RISER DIAGRAMS - PLUMBING
A320	PATIO ENCLOSURE PLAN, ELEVATIONS, AND DETAILS (ALTERNATE 1)	P301	RISER DIAGRAMS - PLUMBING
A321	PATIO ENCLOSURE PLAN, ELEVATIONS, AND DETAILS (ALTERNATE 1)	P302	RISER DIAGRAMS - PLUMBING
A322	PLAYLAB PLAN, ELEVATIONS, AND DETAILS	P500	PLUMBING DIAGRAMS
A323	PLAYLAB PLAN, ELEVATIONS, AND DETAILS	P600	PLUMBING SCHEDULES
A400	INTERIOR ELEVATIONS		
A401	INTERIOR ELEVATIONS		ROTECTION
A402	INTERIOR ELEVATIONS	F000	FIRE PROTECTION COVER SHEET
A403	INTERIOR ELEVATIONS	F100	LEVEL 0 FLOOR PLAN - FIRE PROTECTION
A500	CASEWORK DETAILS	F101	LEVEL 1 FLOOR PLAN - FIRE PROTECTION
A501	CUSTOM CASEWORK DETAILS		
A600	ROOM FINISH SCHEDULE AND SPECIFICATION	07 TECHN	OLOGY
A601	DOOR SCHEDULE AND ELEVATIONS	T000	TECHNOLOGY COVER SHEET
A602	BORROWED LIGHT ELEVATIONS	T050	SITE PLAN - TECHNOLOGY
A700	3D PERSPECTIVES - FOR REFERENCE ONLY	T100	LEVEL 0 FLOOR PLAN - WEST - TECHNOLOGY
A701	3D PERSPECTIVES - FOR REFERENCE ONLY	T101	LEVEL 1 FLOOR PLAN - TECHNOLOGY
		T300	ENLARGED PLANS - TECHNOLOGY
03 MECHANI		T400	TECHNOLOGY DETAILS
M000	MECHANICAL COVER SHEET	T500	TECHNOLOGY DIAGRAMS
M001	SITE PLAN - PHASE 1 - MECHANICAL	T501	TECHNOLOGY DIAGRAMS
M002	SITE PLAN - PHASE 2 - MECHANICAL	T502	TECHNOLOGY DIAGRAMS
M100	LEVEL 0 FLOOR PLAN - VENTILATION	T600	TECHNOLOGY SCHEDULES
M101	LEVEL 1 UNDER RAISED FLOOR PLAN - MECHANICAL	T601	TECHNOLOGY SCHEDULES
M102	LEVEL 1 FLOOR PLAN - VENTILATION	T602	GENERAL TECHNOLOGY EQUIPMENT SCHEDULE



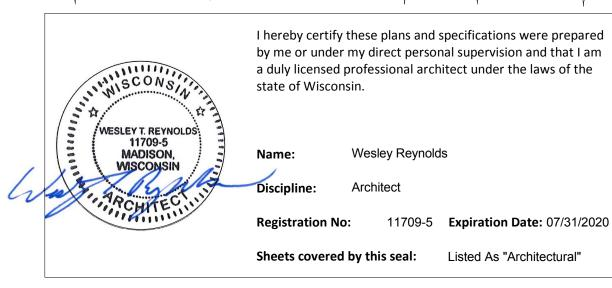


### PROJECT NARRATIVE

The project consists of a ~20,000 SF interior build out in the new Royster Corners development. The library will occupy half of the first floor of the new building which will have additional commercial and residential tenant spaces. As a neighborhood library, the project seeks to reflect the needs and values of the surrounding neighborhood by providing a welcoming and inclusive environment. A focus on early literacy will be at the forefront of the design with technology, print, and staff and patron interaction key components to connecting with the community.


#### ARCHITECT OF RECORD:

OPN ARCHITECTS



#### STRUCTURAL ENGINEER:

IMEG CORP.



## **MECHANICAL**/ PLUMBING ENGINEER:



I hereby certify this engineering document was prepared by me or under my direct personal supervision and that I am a duly licensed professional engineer under the laws of the state of Wisconsin.

Paul P. Hansen Discipline: Mechanical Engineer

1 | 2 | 3 | 4 | 5 | 6 | 7 | 8 | 9 | 10 | 11 | 12 | 13 | 14 | 15 | 25 |

Registration No: E41764-6 Expiration Date: 07/31/2020 Listed As "Mechanical" / Sheets covered by this seal:

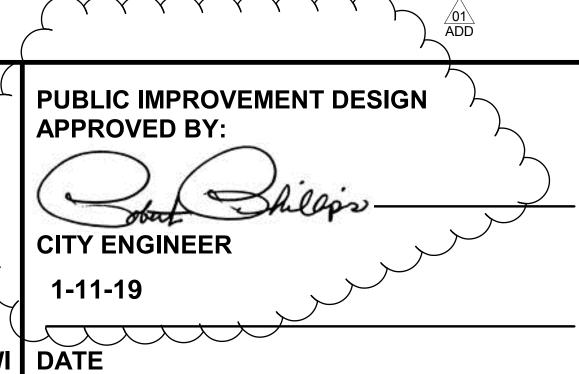
#### PUBLIC IMPROVEMENT PROJECT APPROVED:

RES #: 18-00754

FILE ID: 53438

DATE: 10/30/2018

BY THE COMMON COUNCIL OF MADISON, WI DATE



301 N Broom St., Suite 100

Madison, WI 53703 P: 608-819-0260 www.opnarchitects.com All reports, plans, specifications, computer files, field data,

the property of OPN Architects, Inc. OPN Architects, Inc. shall retain all common law, statutory and other reserved rights, including the copyright thereto.







**Foundation** 

516 COTTAGE GROVE ROAD



City Contract No.

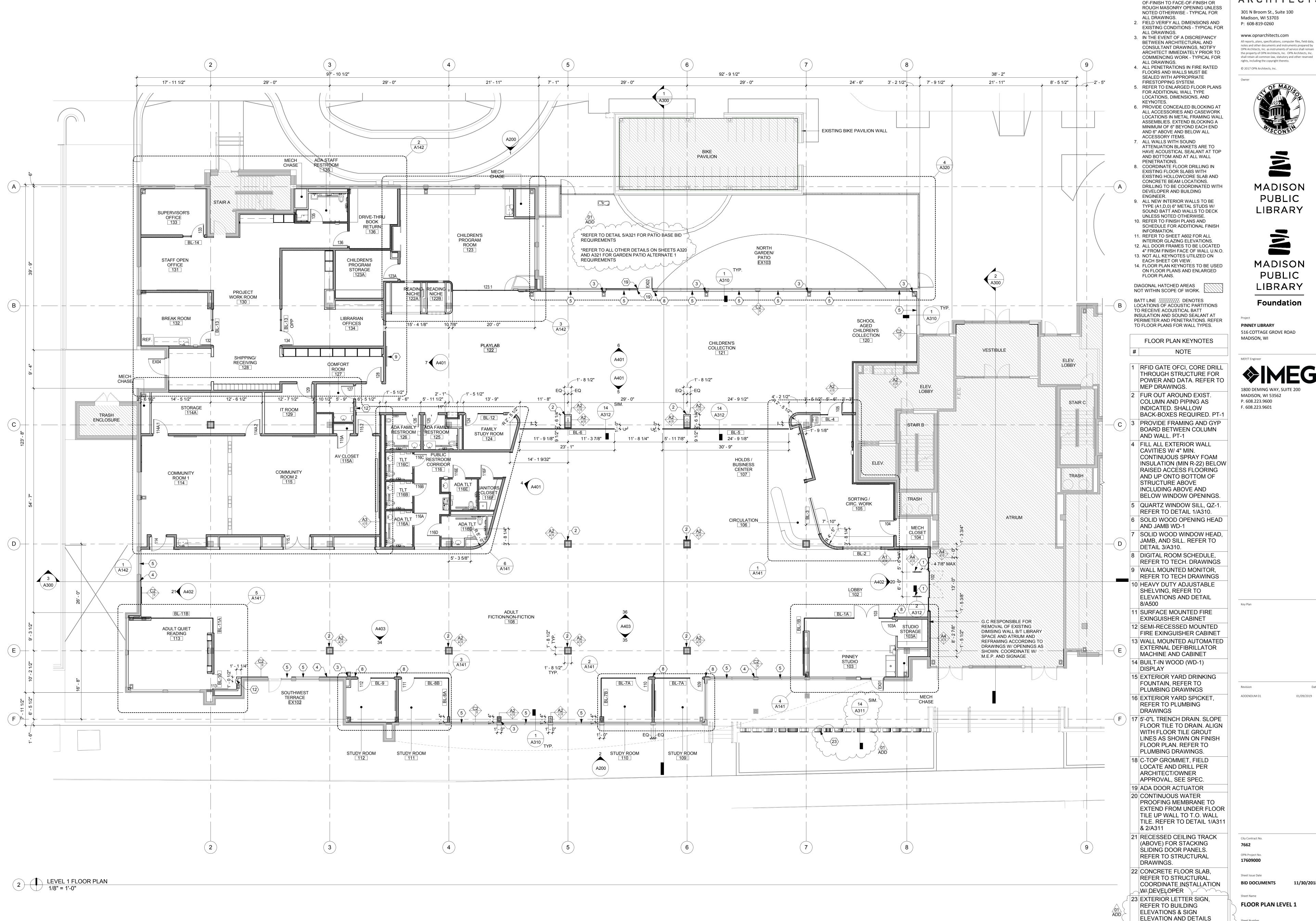
OPN Project No.

17609000 Sheet Issue Date BID DOCUMENTS

Sheet Name **SHEET INDEX AND STAMPS** 

Sheet Number

**AG001** 



1 | 2 | 3 | 4 | 5 | 6 | 7 | 8 | 9 | 10 | 11 | 12 | 13 | 14 | 15 | 16 | 17 | 18 | 20 | 21 | 22

1 | 2 | 3 | 4 | 5 | 6 | 7 | 8 | 9 | 10

**GENERAL NOTES** 

1. DIMENSIONS ARE MEASURED FACE



1 | 2 | 3 | 4 | 5 | 6 | 7 | 8 | 9 | 10 | 11 | 12 | 13 | 14 | 15 | 16 | 21 | 22 | 23 | 24

**GENERAL NOTES** 

All reports, plans, specifications, computer files, field data, notes and other documents and instruments prepared by OPN Architects, Inc. as instruments of service shall remain the property of OPN Architects, Inc. OPN Architects, Inc.



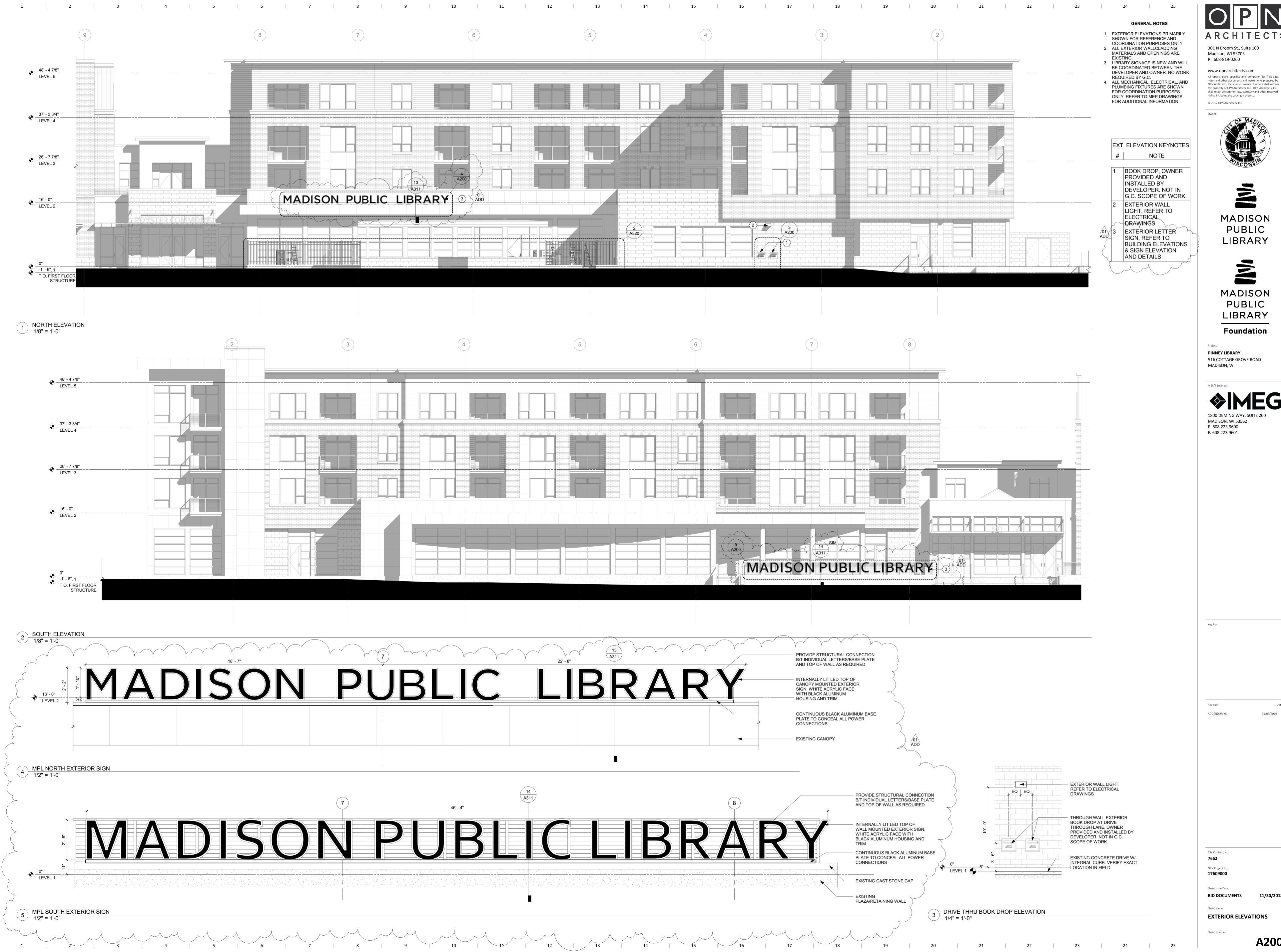




**A121** 

Sheet Number

DETAILS



301 N Broom St., Suite 100 Madison, WI 53703

P: 608-819-0260

www.opnarchitects.com All reports, plans, specifications, computer files, field data, notes and other documents and instruments prepared by





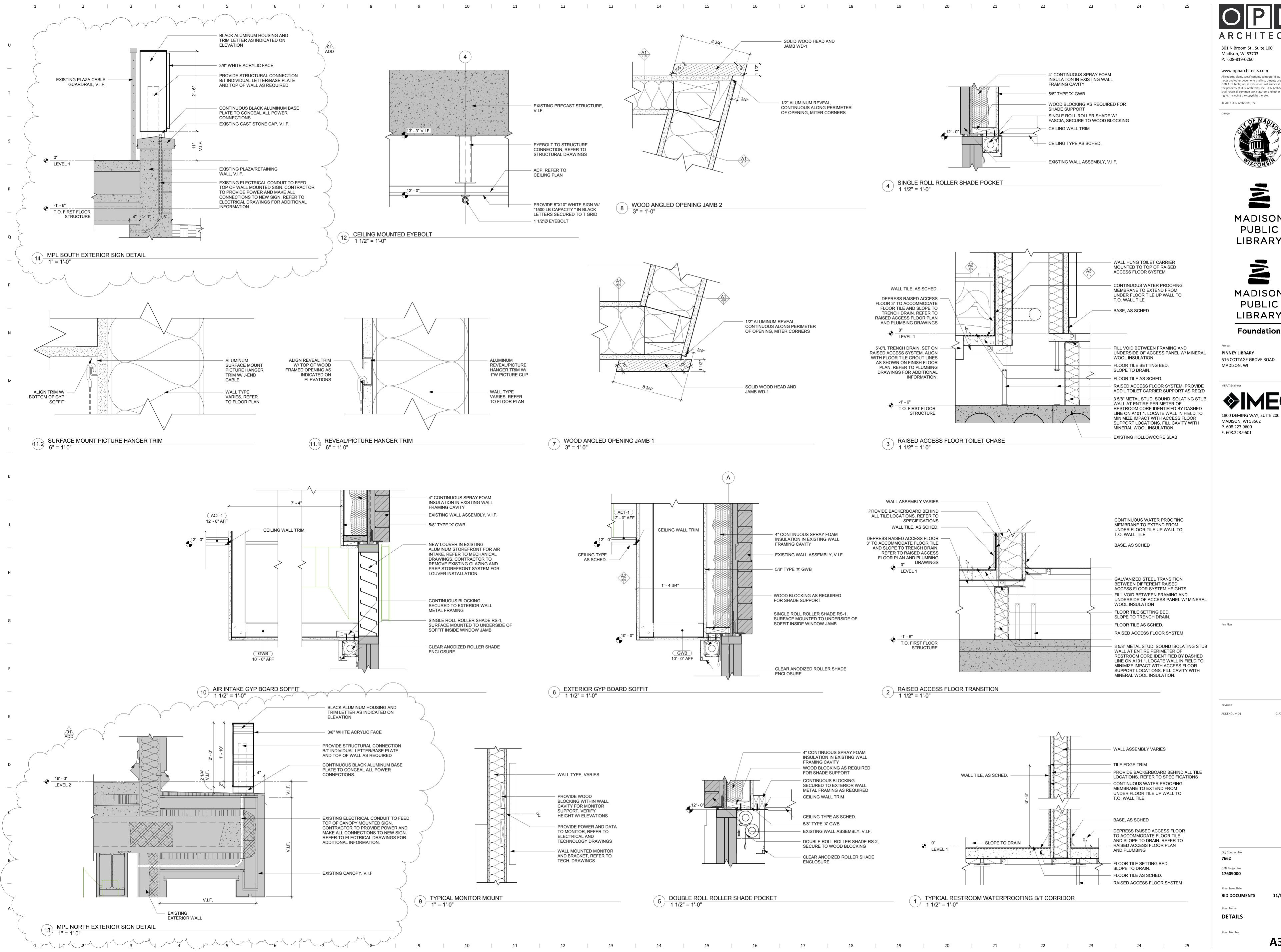
**Foundation** 

516 COTTAGE GROVE ROAD

MADISON, WI 53562

**BID DOCUMENTS** 

**EXTERIOR ELEVATIONS** 



301 N Broom St., Suite 100

Madison, WI 53703 P: 608-819-0260

www.opnarchitects.com All reports, plans, specifications, computer files, field data, notes and other documents and instruments prepared by OPN Architects, Inc. as instruments of service shall remain the property of OPN Architects, Inc. OPN Architects, Inc. shall retain all common law, statutory and other reserved rights, including the copyright thereto. © 2017 OPN Architects, Inc.



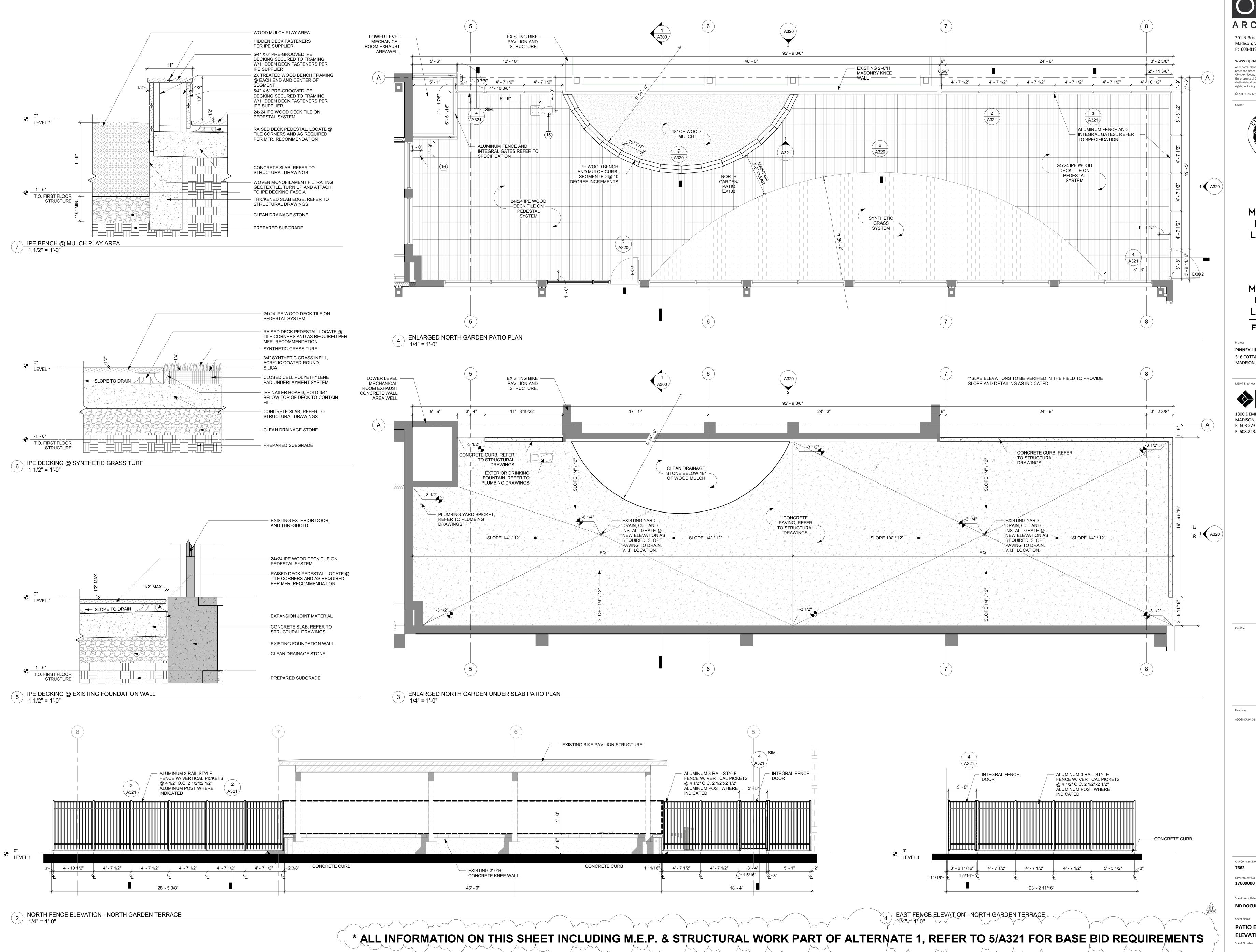




**Foundation** 

PINNEY LIBRARY 516 COTTAGE GROVE ROAD

MADISON, WI 53562 P. 608.223.9600



301 N Broom St., Suite 100

Madison, WI 53703 P: 608-819-0260

www.opnarchitects.com All reports, plans, specifications, computer files, field data, notes and other documents and instruments prepared by OPN Architects, Inc. as instruments of service shall remain the property of OPN Architects, Inc. OPN Architects, Inc. shall retain all common law, statutory and other reserved rights, including the copyright thereto. © 2017 OPN Architects, Inc.







LIBRARY **Foundation** 

PINNEY LIBRARY 516 COTTAGE GROVE ROAD MADISON, WI

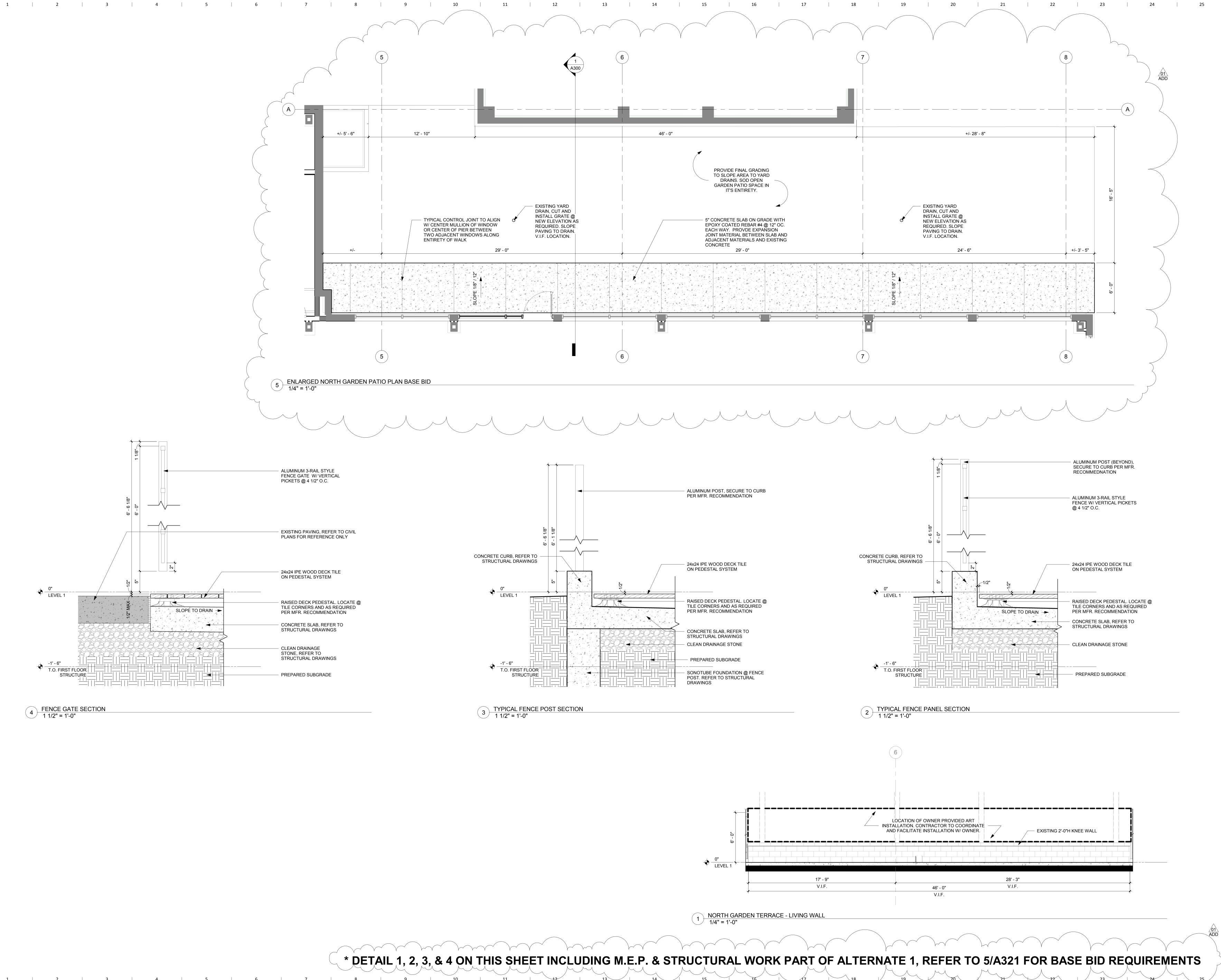
MADISON, WI 53562 P. 608.223.9600 F. 608.223.9601

ADDENDUM 01

City Contract No.

17609000 Sheet Issue Date **BID DOCUMENTS** 

Sheet Name PATIO ENCLOSURE PLAN, **ELEVATIONS, AND DETAILS** 



O P N
ARCHITECTS

301 N Broom St., Suite 100 Madison, WI 53703 P: 608-819-0260

www.opnarchitects.com

All reports, plans, specifications, computer files, field data, notes and other documents and instruments prepared by OPN Architects, Inc. as instruments of service shall remain the property of OPN Architects, Inc. OPN Architects, Inc. shall retain all common law, statutory and other reserved rights, including the copyright thereto.

© 2017 OPN Architects, Inc.







Foundation

PINNEY LIBRARY 516 COTTAGE GROVE ROAD MADISON, WI



Revision

ADDENDUM 01

01/09/2019

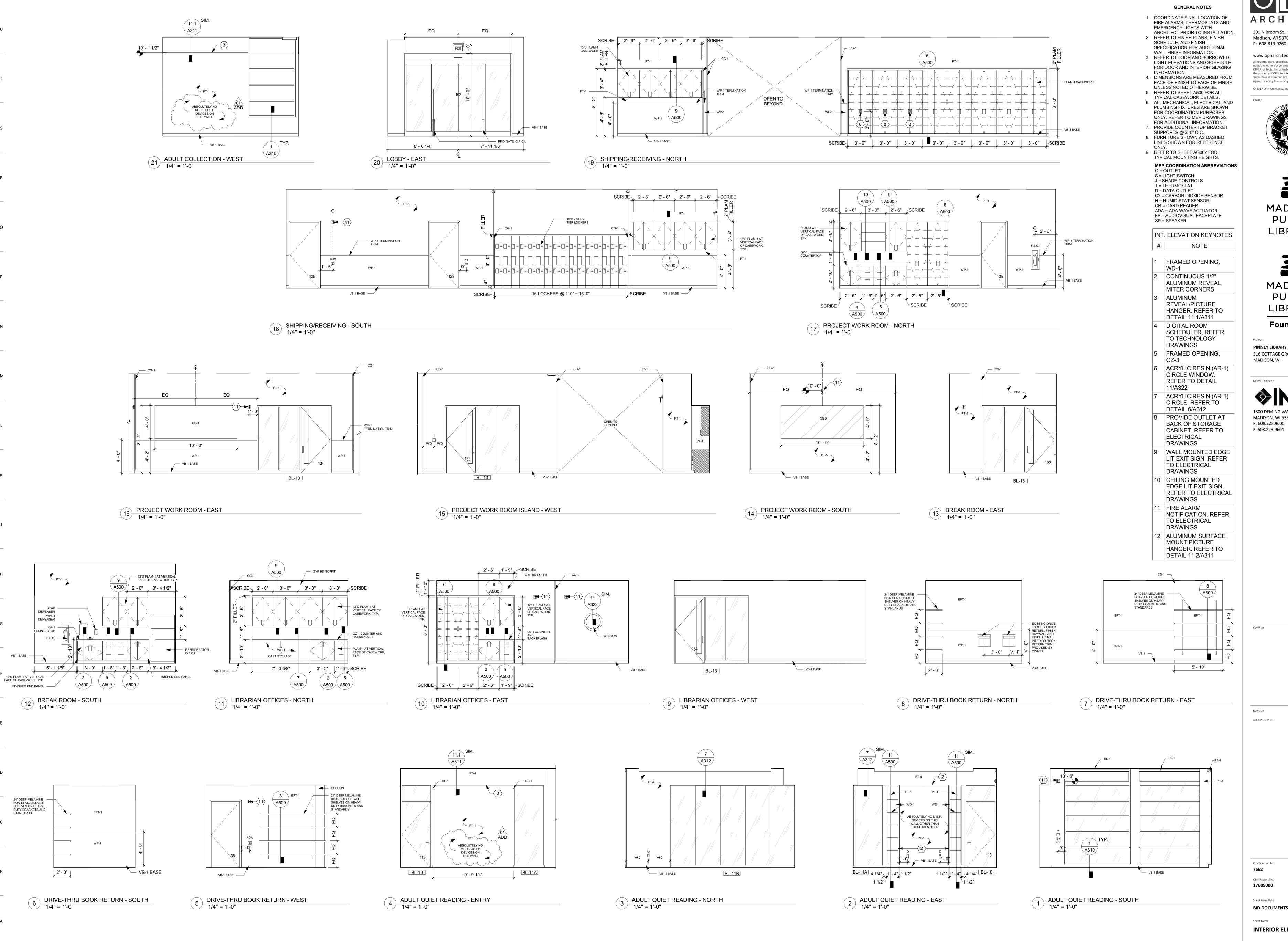
City Contract No.

**7662**OPN Project No. **17609000** 

Sheet Issue Date

BID DOCUMENTS 11/30/20

PATIO ENCLOSURE PLAN,
ELEVATIONS, AND DETAILS
Sheet Number



301 N Broom St., Suite 100 Madison, WI 53703

> www.opnarchitects.com All reports, plans, specifications, computer files, field data, notes and other documents and instruments prepared by OPN Architects, Inc. as instruments of service shall remain the property of OPN Architects, Inc. OPN Architects, Inc. shall retain all common law, statutory and other reserved rights, including the copyright thereto.







**PUBLIC** LIBRARY

**Foundation** 

PINNEY LIBRARY 516 COTTAGE GROVE ROAD MADISON, WI

> MADISON, WI 53562 P. 608.223.9600 F. 608.223.9601

Key Plan

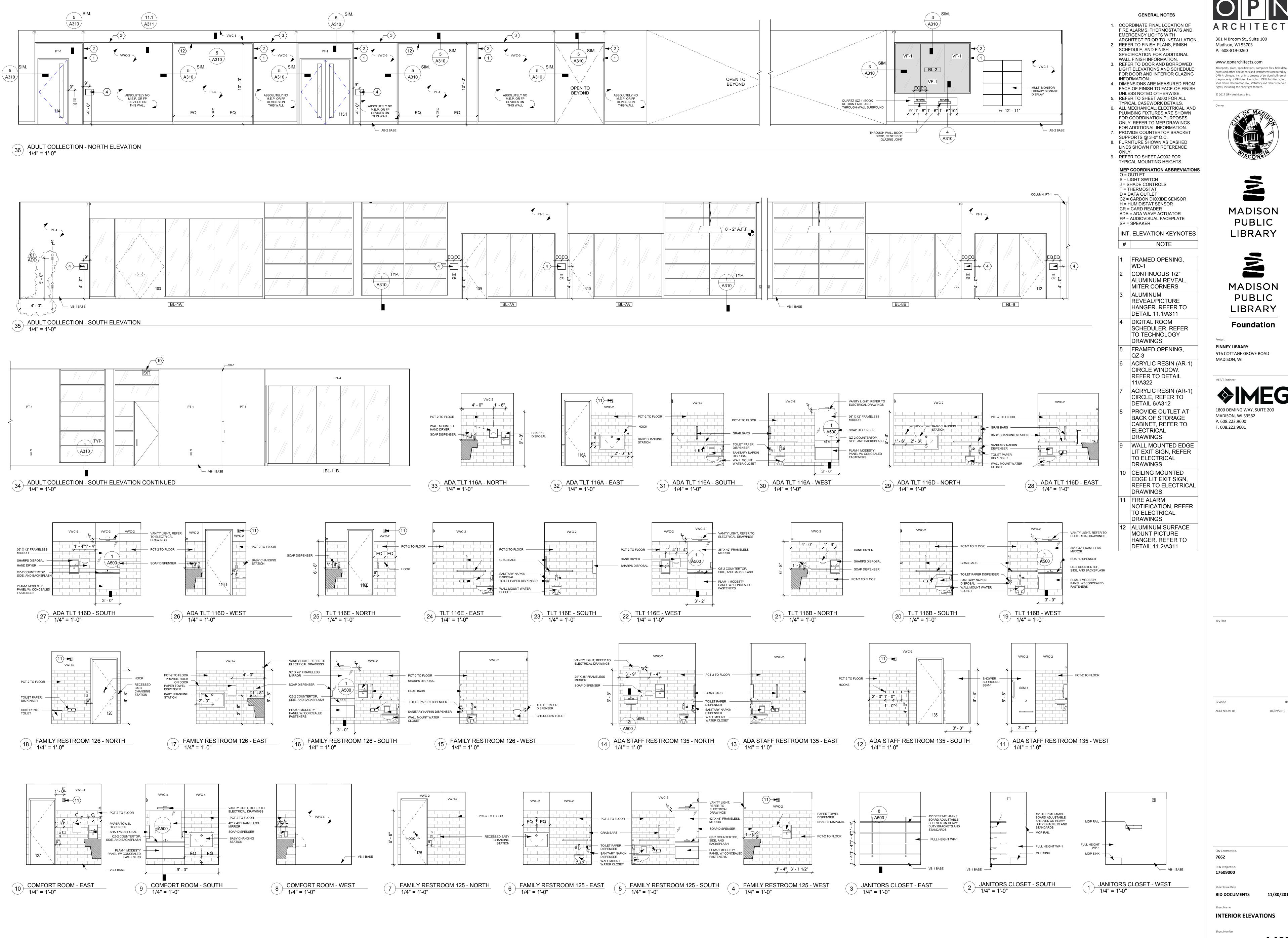
Revision ADDENDUM 01 01/09/2019

City Contract No.

Sheet Issue Date

Sheet Name **INTERIOR ELEVATIONS** 

Sheet Number



ARCHITECTS

301 N Broom St., Suite 100 Madison, WI 53703

P: 608-819-0260

www.opnarchitects.com All reports, plans, specifications, computer files, field data, notes and other documents and instruments prepared by OPN Architects, Inc. as instruments of service shall remain the property of OPN Architects, Inc. OPN Architects, Inc.







**Foundation** 

PINNEY LIBRARY

516 COTTAGE GROVE ROAD MADISON, WI

MEP/T Engineer MADISON, WI 53562 P. 608.223.9600 F. 608.223.9601

Revision ADDENDUM 01

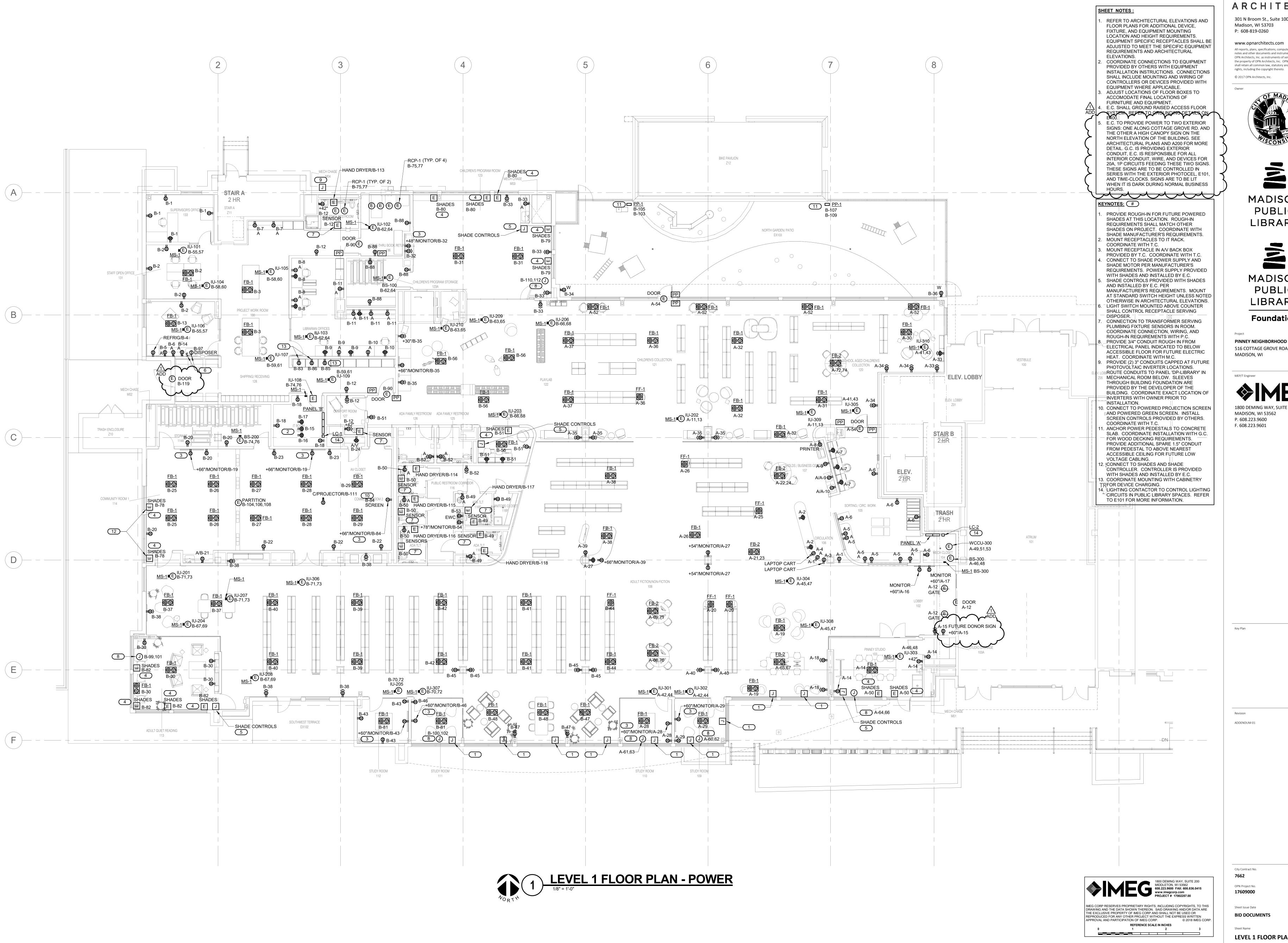
City Contract No.

OPN Project No. 17609000

Sheet Issue Date **BID DOCUMENTS** 

Sheet Name **INTERIOR ELEVATIONS** 

Sheet Number



1 | 2 | 3 | 4 | 5 | 6 | 7 | 8 | 9 | 10 | 11 | 12 | 13 | 14 | 15 | 21 | 22 | 23 | 24 | 25

301 N Broom St., Suite 100 Madison, WI 53703

P: 608-819-0260

www.opnarchitects.com All reports, plans, specifications, computer files, field data, notes and other documents and instruments prepared by OPN Architects, Inc. as instruments of service shall remain the property of OPN Architects, Inc. OPN Architects, Inc. shall retain all common law, statutory and other reserved







**MADISON** PUBLIC **LIBRARY** 

Foundation

PINNEY NEIGHBORHOOD LIBRARY 516 COTTAGE GROVE ROAD



OPN Project No. 17609000

> Sheet Issue Date BID DOCUMENTS

**LEVEL 1 FLOOR PLAN POWER** Sheet Number

**E201**